Journal of the Korean Wood Science and Technology pISSN: 1017-0715 eISSN: 2233-7180

http://www.woodj.org

Production and Properties Chip Block Pallets from Teak Wood (*Tectona grandis* sp.) Biomass

Dede HERMAWAN¹ · Alessandro Geovani DAMANIK¹ · Sudarmanto SUDARMANTO² · Deni PURNOMO² · Narto NARTO² · Lisman SURYANEGARA² · Ismadi ISMADI² · Resti MARLINA² · Riska Surya NINGRUM² · Sri Yustikasari MASSIJAYA¹ · Jajang SUTIAWAN² · Kenji UMEMURA³ · Sukma Surya KUSUMAH².⁴ · Apri Heri ISWANTO⁵,†

ABSTRACT

Wood biomass, such as sawdust, particles, and chips from the wood industry, can be potentially used as a composite product. Chip block pallets (CBP) are composite products that can be produced from industrial wood waste and are in high demand in the logistics sector. Therefore, this study aimed to investigate the production of CBP from teak wood biomass with varying polyurethane contents. In addition, this study analyzed the optimum particle-size composition was determined. The CBP production of CBP be divided into two stages. The first stage evaluated the use of polyurethane adhesive content, whereas the second stage considered the effect of particle size composition. The $9 \times 9 \times 9$ cm³ of CBP with 0.6 g/cm^3 target density was fabricated using a cold press. The National Wooden Pallet and Container Association (NWPCA) standards were used to evaluate the density, moisture content, dimensional stability, water absorption, compressive strength (CS), and screw-holding strength (SHS) of our CBP products. The mechanical and physical properties of CBP products were investigated. As a result, the CBP sample prepared using 4–14 mesh particle size and 4.5% adhesive content showed the optimal strength values, such as CS of 14.67 MPa and SHS of 371.50 N. These findings demonstrate that the CBPs derived from teak wood waste closely resemble commercial chip blocks and have the potential to replace wood bearings as pallet pads.

Keywords: chip block pallet, polyurethane, wood chip

1. INTRODUCTION

Logistics plays a pivotal role in efficiently distributing vast quantities of goods worldwide in the current global trading era. Ensuring safe transportation of commodities from suppliers to manufacturers, warehouses, retailers, and consumers is crucial. Within logistics systems, pallets are commonly used to safely and efficiently distribute large quantities of goods through various modes of transportation (Bilbao *et al.*, 2011; Handoko *et al.*, 2021;

Date Received February 22, 2024; Date Revised March 25, 2024; Date Accepted June 24, 2024; Published September 25, 2024

¹ Department of Forest Products, Faculty of Forestry and Environment, IPB University, Bogor 16680, Indonesia

² Research Center for Biomass and Bioproduct, National Research and Innovation Agency, Cibinong 16911, Indonesia

³ Laboratory of Sustainable Materials, Research Institute for Sustainable Humanosphere, Kyoto University, Kyoto 6110011, Japan

⁴ Research Collaboration for Marine Biomaterials, Cibinong 16911, Indonesia

⁵ Forest Product Department, Faculty of Forestry, Universitas Sumatera Utara, Medan 20155, Indonesia

[†] Corresponding author: Apri Heri ISWANTO (e-mail: apri@usu.ac.id, https://orcid.org/0000-0002-4243-1429)

[©] Copyright 2024 The Korean Society of Wood Science & Technology. This is an Open-Access article distributed under the terms of the Creative Commons Attribution Non-Commercial License (http://creativecommons.org/licenses/by-nc/4.0/) which permits unrestricted non-commercial use, distribution, and reproduction in any medium, provided the original work is properly cited.

Waseem et al., 2013). Wood pallets have traditionally been relied upon as a dependable means of facilitating this process. However, the use of solid wood for block pallet production raises concerns regarding illegal logging and its detrimental environmental impacts. Addressing this issue in the wood industry requires exploring alternative materials and adopting sustainable practices aligned with ecological responsibility and adherence to legality. On the other hand, plastic pallets have emerged as an alternative to wooden pallets. These plastic pallets can be reused multiple times, and possess strengths comparable to those of their wooden counterparts. However, their production process consumes more energy than standard wooden pallets, resulting in a greater impact on climate change (Deviatkin et al., 2019; Khan et al., 2021).

Teak wood (Tectona grandis sp.) from the family Verbenaceae is a high-quality wood with a beautiful texture. The original distribution area of this species includes India, Laos, Myanmar, Indonesia, and Thailand, with plantations estimated to cover 4.346 million hectares (Kollert and Cherubini, 2012). In Indonesia, particularly in Jepara and Central Java, teak wood has become a significant local commodity for the furniture industry, driving the wheels of local and national economies through furniture and handicraft exports to approximately 193 countries worldwide (Gatut Prakosa and Ramadhan, 2021). However, the wood production process also generates approximately 1.4 million cubic meters of wood waste annually, consisting of 22.32% wood slashes, 9.39% wood chips, and 8.77% sawdust (Obidzinski et al., 2014; Purwanto, 2009). Traditionally, this waste has been used as compost to enhance soil fertility. Nevertheless, the economic value derived from this utilization remains relatively low and needs to be increased by exploring its potential in composite product applications. In addition, pellet-based packaging and logistics are predominantly employed. The use of waste wood products to produce chip block pallets (CBP; pallet bearings) as

functional composite products presents an opportunity for a sustainable pallet solution.

Composite products are generally developed using formaldehyde-based synthetic adhesives (Iswanto et al., 2020; Jamaludin et al., 2020; Rachmawati et al., 2018; Sumardi et al., 2022; Trisatya et al., 2023; Zhang et al., 2019). In the case of composite products, particleboards commonly utilize formaldehyde-based adhesives owing to their low cost and favorable mechanical properties. However, these adhesives emit the unhealthy and environmentally unfriendly formaldehyde (Beane Freeman et al., 2013; Dorieh et al., 2019; Salthammer et al., 2010). An alternative adhesive is polyurethane, a polymeric material containing a urethane group (-NH-CO-O-) formed by the reaction of polyols with isocyanates (Chattopadhyay and Webster, 2009; Triwulandari and Ghozali, 2013). Isocyanate-based adhesives offer several advantages, including preservation, improved physical and mechanical properties, and the absence of harmful chemical emissions. Moreover, the use of polyurethane adhesive compared to conventional urea-formaldehyde (UF) adhesive is more efficient, as it requires a smaller proportion (no more than 12%) and eliminates the need for heat treatment (Song and Kim, 2022). In addition, polyurethane adhesives have been developed for composite applications, demonstrating physical and mechanical properties that meet the JIS A 5908-2003 (Kusumah et al., 2010; Masturi et al., 2020; Zaia et al., 2015).

Therefore, this study aimed to investigate the production of CBP from teak wood biomass with varying polyurethane contents. In addition, this study analyzed the optimum particle-size composition was determined. Teakwood biomass was selected as the raw material for CBP production because of its renewable nature and the potential to utilize byproducts from the furniture industry. The quality of the CBP products was assessed by examining their physical and mechanical properties using a Universal Testing Machine (UTM) and comparing them to standards set by the National Wooden Pallet and

Container Association (NWPCA). Additionally, the morphology of the CBP products was evaluated using fieldemission scanning electron microscopy (FE-SEM) to analyze the distribution of the polyurethane adhesive content within the product composition. The main objective of this study was to produce sustainable CBP products from waste wood in an industry that meets the required standards for use in packaging and logistics systems.

2. MATERIALS and METHODS

2.1. Material preparation

Teakwood (*T. grandis* sp.) biomass, such as chips, particles, and sawdust, obtained from the home furniture industry in Jepara (Central Java, Indonesia), was used as the raw material. These materials were sifted into two types of particles, namely coarse (4–14 mesh) and powder (> 60 mesh), then dried in the oven at 80°C until the moisture content (MC) reached 5%. Adhesive resins containing a Polyol Blend (ARK R01880/AD, Batch number: PB/59600921) and methylene diphenyl diisocyanate (MDI; ARK R01880/AD, Batch number: UTAA270632) were purchased from PT. Anugerah Raya Kencana, Tangerang, Banten, Indonesia. The polyurethane

adhesives were prepared at a polyol:MDI molar ratio of 1:1 (w/w%). The polyurethane was mixed with methyl chloride at a ratio of 1:2 (w/w) for adhesive applications.

2.2. Manufacturing of chip block pallet

CBP production was divided into two stages (Table 1 and Fig. 1). The first stage evaluated the use of polyurethane adhesive content, whereas the second stage

Table 1. Manufacturing condition of CBP

Stage	Polyurethane content (%)	Particle size composition		
	2.5			
Stage one	3	500/ 500/1		
	3.5	50% coarse: 50% powder		
	4.5	•		
		100% coarse		
		100% powder		
Stage two	4.5			
		50% coarse: 50% powder 100% coarse 100% powder 50% coarse: 50% powder 70% coarse: 30% powder		
		30% coarse: 70% powder		

CBP: chip block pallets.



Fig. 1. Manufacturing illustration of chip block pallet.

considered the effect of particle size composition. In the first stage, polyurethane adhesive content was varied in four variants (2.5%, 3%, 3.5%, 4.5%), with 50:50 particle size composition between coarse and powdered (4-14 mesh and > 60 mesh; Sijabat et al., 2017). The particles were mixed and sprayed with adhesive resins using a spray gun (Fig. 1) and then formed in a 9×9 × 9 cm³ molding box. The particles' weight is adjusted to attain a density target of 0.6 g/cm3 and pressed using the cold press method for 4 hours at a specific pressure of 9.8 MPa. Subsequently, CBP's physical and mechanical properties of CBP were evaluated to determine the optimal adhesive content for the second manufacturing stage. In the second stage, the compositions of coarse (4 -14 mesh) and powder (> 60 mesh) particles were varied in five ways, as shown in Table 1. Before evaluation, every CBP product is conditioned for 7 days at room temperature $(25 \pm 2^{\circ})$.

2.3. Physical and mechanical properties of chip block pallet

NWPCA standards were utilized to evaluate the CBP products' density, MC, dimensional stability (DS), water absorption (WA), compressive strength (CS), and screw-holding strength. The samples were prepared with di-

mensions of $5 \times 5 \times 5$ cm³ (Fig. 2). To check density and MC, the test samples were weighed initially and then dried for 24 hours at $105 \pm 2^{\circ}$ C until constant weight was achieved. The DS and WA were measured by immersing the CBP sample for 24 h. After immersion, the sample was dried and weighed, and its width, length, and height were measured. The screw holding strength (SHS) and CS were evaluated using a UTM 50 kN load (AG-IS, Shimadzu, Kyoto, Japan). Each sample was evaluated in triplicate.

2.4. Morphological study of chip block pallet

The CBP morphology was observed using a FE-SEM to observe the distribution of particles and their interactions with the polyurethane adhesive resins. This characterization was performed using FE-SEM (Quattro S, Thermo Fisher Scientific, Waltham, MA, USA) with 100 \times and 500 \times magnification (Fig. 3).

2.5. Statistical analysis of chip block pallet

All data were evaluated using IBM Statistical Product and Service Solution ver. 23 with the analysis of variance (ANOVA) method to assess the importance of the


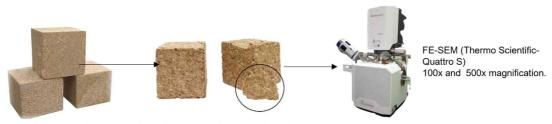


Fig. 2. Sample test of chip block pallet.



The chip block pallet is cut from the top by measuring 50 x 50 x 6 mm.

Fig. 3. CBPs samples for FE-SEM. FE-SEM: field-emission scanning electron microscopy, CBPs: chip block pallet.

variation between variables and levels. The Duncan multi-range test was used to compare the means and determine whether groups had substantially different means at a 95% confidence level.

3. RESULT and DISCUSSION

3.1. Effect of polyurethane content

The CBPs exhibited a density ranging from 0.57 to

0.61 g/cm³, meeting the intended target and close to those of commercial products (Table 2). The NWPCA set no specific standards for density and MC. Nevertheless, the results indicate that CBPs produced using polyurethane resin can be used as pallet bearings in logistics. Furthermore, the study revealed a gradual increase in the density with increasing polyurethane adhesive content (Raharjo, 2020). ANOVA results demonstrated that density did not significantly affect CBP (Table 3). MC plays a crucial role in determining the

Table 2. Effect of polyurethane content on physical and mechanical properties of CBP

Physical and mechanical _ properties		NWPCA			
	2.5	3	3.5	4.5	standard
Density (g/cm ³)	0.57 (0.01) ^a	0.57 (0.01) ^a	0.58 (0.01) ^a	0.61 (0.05) ^a	-
Moisture content (%)	6.84 (0.05) ^a	6.55 (0.05) ^a	6.63 (0.06) ^a	6.49 (0.07) ^a	-
Dimensional stability (length; %)	2.17 (0.14) ^a	1.41 (0.28) ^a	1.72 (0.21) ^a	1.78 (0.08) ^a	≤ 2
Dimensional stability (width; %)	2.66 (0.49) ^a	2.02 (0.56) ^b	2.40 (0.36) ^b	2.09 (0.44) ^b	≤ 2
Dimensional stability (height; %)	11.36 (0.27) ^a	9.71 (0.24) ^b	10.49 (0.24) ^b	10.84 (0.41) ^b	≤ 6
Water absorption (%)	84.91 (4.09) ^a	81.13 (3.19) ^a	81.10 (5.39) ^a	80.80 (5.98) ^a	≤ 25
Compressive strength (MPa)	6.58 (1.74) ^a	9.32 (0.69) ^b	10.53 (2.76) ^b	11.18 (0.63)°	≥ 9.65
Screw holding strength (N)	104.68 (53.15) ^a	145.31 (36.85) ^{ab}	192.81 (24.67) ^b	336.56 (71.07)°	≥ 200

^{are} The results of the statistical tests denoted by the same letter indicate the absence of noticeable differences. CBP: chip block pallets, NWPCA: National Wooden Pallet and Container Association.

Table 3. Summary of analysis of variance of polyurethane content

Properties	ANOVA
Density	0.126 ^{ns}
Moisture content (MC)	0.000^{**}
Dimension stability (height)	0.000**
Dimension stability (width)	0.013**
Dimension stability (length)	0.415 ^{ns}
Water absorption (WA)	0.496 ^{ns}
Compressive strength	0.007**
Screw holding strength (SHS)	0.000**

ns Not significance, ** Highly significant difference. ANOVA: analysis of variance.

quality of the composites produced (Suroto, 2010). The MC of CBPs exhibited values of 6.84%. Drying the particles before the treatment significantly lowered the MC. Moreover, statistical tests conducted on the MC of CBPs indicated that variations in adhesive content substantially affected the quality of CBPs.

DS refers to the ability of a material to resist changes in dimensions caused by fluctuations in MC, which can be influenced by weather and humidity conditions. The DS values of the CBPs are listed in Table 2. The DS tended to decrease as the adhesive content increased, which is consistent with previous findings (Syahfitri *et al.*, 2022). This phenomenon can be attributed to the significant influence of the high-DS on the WA characteristics of CBPs. However, DS and WA are closely related parameters. The use of varying adhesive content resulted in a notable reduction in the DS of the CBPs. The lengths of the CBPs satisfied the required standards, with the lowest value recorded at 1.41% after immersion, surpassing the minimum requirement of 2%.

After immersion, it was observed that the height and width of CBPs did not meet the prescribed standards of 2% and 6%, respectively (Table 2). The WA values

ranged from 80.80% to 84.91%. These values failed to meet the criteria outlined by the NWPCA standards, which stipulate a maximum allowable WA value of 25%. Statistical tests conducted using the WA did not show any significant effects. This can be attributed to the particle-to-matrix ratio of the raw materials. When the polyurethane resin content is low, the binding between the matrix and particles become less effective, forming voids (Desiasni *et al.*, 2021). These voids can affect the ability of the material to resist WA because they can trap and retain water between particles (Desiasni *et al.*, 2021; Syahfitri *et al.*, 2022). These voids result in higher WA values (Jawaid *et al.*, 2011; Prakoso and Pratiwi, 2018).

The mechanical properties of the CBPs were assessed to determine their CS and SHS. This evaluation aimed to demonstrate the successful mixing of adhesives and particles in the CBPs (Widyorini *et al.*, 2019). The CS of the CBPs ranged from 11.18 MPa (Table 2). This value satisfies the standards set by the NWPCA, which require a minimum chip block strength value of 9.65 MPa. The statistical analysis results indicated that the variation in adhesive content significantly influenced the CS and SHS of the CBPs, as shown in Table 2.

The results indicated that an increased polyurethane adhesive content corresponds to a higher CS value, where the matrix effectively interacts with all particles (Zaia *et al.*, 2015). During pressing, the polyurethane polymer primarily interacts with the particles. The addition of polyurethane adhesive enhanced the CS of the composite. It should be noted that when a polymer is added to the filler, there may be poor adhesion between the surface forces owing to the hydrophobic nature of the polyurethane matrix and the hydrophilic nature of teak wood (Jaya *et al.*, 2016). The bonded matrix transmitted the load in all directions, making the composite more robust and capable of withstanding maximum loads (Masturi *et al.*, 2011b). The increase in CS can also be attributed to reduced voids within the composite

and increased adhesive content (Mirindi *et al.*, 2021). The matrix and powder particles fill the voids, and the voids that remain unfilled during the formation process lead to a decrease in the CS of the CBPs. The matrix acted as a reinforcer and continuously received stress.

When CBPs are subjected to a load, the stress concentration moves to the void area, resulting in a reduction in the strength of the CBPs and the emergence of cracks, ultimately leading to composite failure (Hasan *et al.*, 2020). The obtained CS results were consistent with the expected values for teak wood, including the CS, specific gravity, and density, as reported by Mirindi *et al.* (2021). The SHS value increased with the addition of polyurethane adhesive. The SHS of the CBPs ranges from 104.68 N to 336.56 N. The highest SHS value was achieved at an adhesive content of 4.5%. This study demonstrated that a higher concentration of adhesive leads to greater screw-retaining strength. This can be explained by the fact that a higher adhesive level increases

the opportunity for the adhesive to enter the particle cavities, thereby strengthening the bonds between the particles (Aprillia *et al.*, 2019; Iswanto *et al.*, 2016; Jamaluddin *et al.*, 2018).

3.2. Effect of particle size composition

Particle geometry, including the particle shape and size, is an important parameter that influences composites' physical and mechanical properties (Eghtedarnejad et al., 2021; Mawardi et al., 2022). After determining that 4.5% polyurethane yielded the best results, the impact of particle size composition was evaluated. The CBPs exhibited a density range of 0.59–0.60 g/cm³ and a MC range of 5.07%–6.47% (Table 4). Several factors contribute to the difference between target and actual densities, including wasted particles, variations in manufacturing processes, sample measurements, and cutting methods (Mawardi et al., 2022). High-density CBPs

Table 4. Effect of particle size composition on physical and mechanical properties of CBP

Discript 4	Particle size composition				NWDCA	
Physical and mechanical properties	100% coarse	100% powder	50% coarse: 50% powder	70% coarse: 30% powder	30% coarse: 70% powder	NWPCA standard
Density (g/cm ³)	0.60 (0.00) ^a	0.59 (0.00) ^a	0.61 (0.05) ^{ab}	0.60 (0.00) ^{ab}	0.59 (0.00) ^b	-
Moisture content (%)	5.18 (0.40) ^a	5.07 (0.46) ^a	6.49 (0.07) ^b	6.12 (0.63) ^b	6.47 (0.44) ^b	-
Dimensional stability (length; %)	1.88 (0.24) ^a	4.63 (0.28) ^b	1.78 (0.08) ^a	2.26 (0.57) ^{ac}	2.69 (0.34)°	≤ 2
Dimensional stability (width; %)	2.19 (0.53) ^a	3.74 (0.29) ^b	2.09 (0.44) ^a	2.36 (0.08) ^a	3.34 (0.24) ^b	≤ 2
Dimensional stability (height; %)	10.74 (0.59) ^a	12.70 (0.12) ^b	10.84 (0.41) ^b	11.58 (1.23) ^b	11.76 (1.35) ^b	≤ 6
Water absorption (%)	87.70 (11.69) ^a	94.59 (5.91) ^{ab}	80.80 (5.98) ^a	83.76 (2.25) ^a	90.32 (3.84) ^{ab}	≤ 25
Compressive strength (MPa)	14.67 (1.63) ^a	3.80 (0.53) ^b	11.18 (0.63)°	9.35 (1.36) ^d	6.69 (1.43) ^e	≥ 9.65
Screw holding strength (N)	371.50 (65.68) ^a	209.44 (29.42) ^b	336.56 (71.07) ^a	310.62 (67.50) ^a	229.68 (22.66) ^b	≥ 200

^{are} The results of the statistical tests denoted by the same letter indicate the absence of noticeable differences. CBP: chip block pallets, NWPCA: National Wooden Pallet and Container Association.

contained more particles per unit volume than lowdensity CBPs. The incorporation of powder particles has been proven to establish strong binding between particles, reduce interparticle spacing, and prevent surface gaps in CBPs. The density of the produced CBP was comparable to that of commercial CBP products.

Furthermore, statistical tests indicated that the variance in particle size composition during CBP manufacturing did not significantly affect the density of the CBPs. In the preparation stages of composite production, the drying process is crucial for reducing high MC, optimizing energy usage, and achieving the desired quality (Dukarska *et al.*, 2022). The MC of the CBPs, with a value below 12%, is comparable to that commercial CBP products. Statistical tests revealed that the variance in the particle size composition significantly affected the MC value of the CBPs.

WA and DS of the CBPs were assessed and compared with NWPCA standards. The WA of the CBPs ranged from 94.59, which was considerably high and did not comply with the specified standard of 25%. The selection of raw materials also influences WA, as the cellulose and hemicellulose components exhibit significant levels, leading to increased WA of sawdust particles owing to the presence of free hydroxyl groups that exhibit a high affinity for water (Hermawan et al., 2015). However, teak wood has a relatively high cellulose content, ranging from 45.7% to 29.7% for lignin (Lukmandaru, 2010). The ratio of the particle raw materials and the matrix used influences the DSA value of the CBP. The lower the polyurethane matrix used, the less effective the matrix is at binding particles, resulting in voids (Desiasni et al., 2021). Voids affect the material in terms of binding water. These voids can trap water between particles if the matrix does not cover the surface (Desiasni et al., 2021; Hasan et al., 2020). Water can fill wood lumens, is present in wood as free and bound water, and can chemically bond via hydrogen bonds. Similarly, isocyanate has a highly reactive group

originating from the radical -N = C = O (Nuryawan *et al.*, 2008).

DS reflects the performance of a material, as it can affect other attributes, such as mechanical performance, electrical conductivity, and physical performance (Taib and Julkapli, 2018). The DS values are presented in Table 4, and the statistical tests demonstrate that WA and DS are significantly affected by various particle size compositions (Table 5). Factors such as the density, fiber ratio, MC, WA, type of fiber or reinforcement, size, distribution, orientation, and porosity influence the material's performance (Gao *et al.*, 2016; Xu *et al.*, 2012).

DS is strongly influenced by particle size. Consequently, component porosity can pose challenges when combining different materials, as these spaces can trap moisture and affect the DS. Voids can be reduced by uniformly spreading and mixing fillers of different particle sizes throughout the material. The size of the void pores can also vary, ranging from centimeters to micro-or nanoscale, depending on the homogeneity of the composite material. Reduced voids in the composite can enhance the DS by preventing water from filling the voids, leading to a lower WA. Zafar *et al.* (2016) reported a reduction in the number of voids when fillers were

Table 5. Summary analysis of variance of particle size

Properties	ANOVA	
Density	0.013**	
Moisture content (MC)	0.000**	
Dimension stability (height)	0.000**	
Dimension stability (width)	0.001**	
Dimension stability (length)	0.000**	
Water absorption (WA)	0.034 ^{ns}	
Compressive strength	0.000**	
Screw holding strength (SHS)	0.004**	

^{ns} Not significance, ** Highly significant difference. ANOVA: analysis of variance.

added to a composite matrix. However, the DS of CBPs with variations in particle size composition still does not meet the NWPCA standards.

Additionally, coating applications using hydrophobic materials on CBPs are highly preferable for improving the DS and reducing WA (Nemli *et al.*, 2007). If considered by calculating compression ratio, namely the comparison between the density of the board and the raw material, the CBP compression ratio value is 0.96, with the density of the teak raw material being 0.55 g/cm³ in line with research (Sulastiningsih *et al.*, 2017) that to produce good contact between particles, a compression ratio of 1.3 is usually required. Maloney (1993) stated that the optimal compression ratio was 1.3. A high compression ratio will increase the mechanical properties of the board, but on the other hand, it will reduce DS (Suhasman *et al.*, 2006).

The CS of the CBPs ranges from 3.80 MPa to 14.67 MPa (Table 4). This range meets the standards specified by the NWPCA, which require a minimum value of 9.65 MPa. CBPs composed of coarse particles exhibited the highest strength values. Statistical tests indicated that the CS value was significantly affected by the particle size. The strength of the CBPs is determined by the structure and properties of their components. The polymer matrix was bound to the particles and formed a composite. The matrix in the composite material plays a critical role in the reception and transmission of stress to the particle fibers. Therefore, the fiber component should possess a higher stress and elasticity modulus than the matrix. A chemical bond between the matrix and fiber is suspected to contribute to the ability of the material to withstand shear stress (Hamzeh et al., 2011; Velmurugan and Manikandan, 2005).

The presence of coarse particles in the composite can restrict chain flexibility, resulting in an enhanced CS (Masturi *et al.*, 2011a). The SHS of the CBPs ranges from 209.43 N to 371.50 N (Table 4). CBPs composed of powder particles exhibited the lowest SHS values,

whereas CBPs consisting of coarse particles demonstrated the highest SHS value of 371.50 N. The results of this study aligned with those of Rigg-Aguilar *et al.* (2019), who developed CBP using PVAc and UF adhesives. The statistical test results indicated that the variation in the particle size composition significantly affected the screw-holding strength (Table 5). The results showed that larger particles exhibited greater strength in holding screws than powder particles.

3.3. Analysis morphological of chip block pallets

The CBPs were analyzed using FE-SEM to confirm optimal mixing of the adhesive and particles. Voids or pores often occur during the CBPs manufacturing process, which refers to gaps or imperfect arrangements of particles that can increase the panel weight owing to water entrapment in the voids (Prakoso and Pratiwi, 2018).

Fig. 4(a) presents an FE-SEM image of mixed CBPs incorporating both coarse and powder particles. It is seen that the natural pores from the coarse particles are uniformly distributed through the sample. These voids can accelerate WA, leading to weak interfacial bonds and inefficient stress transfer (Obasi *et al.*, 2014). CBPs quickly absorb water under extreme conditions, which affects their DS and WA properties. These findings align with those of previous studies, highlighting the use of powder particles to minimize pore formation within composites (Syahfitri *et al.*, 2022; Zafar *et al.*, 2016). Numerous voids within the composite indicate an unfavorable association with the physical properties (Odeyemi *et al.*, 2020).

Another spot was captured at 500 × magnification [Fig. 4(b)]. The black arrows indicate empty void cavities that were not filled with adhesive. The white arrow denotes the adhesive infiltration into the voids, validating the successful mixing process and the subsequent




Fig. 4. FE-SEM images of CBPs (bar = 300 μ m). FE-SEM: field-emission scanning electron microscopy, CBPs: chip block pallet.

decrease in voids within the CBPs. Moreover, a decrease in the number of voids filled with powder particles and polyurethane adhesive within the cavity regions was observed at the particle boundary area. This suggests the successful penetration of particles and adhesives into the voids, resulting in their size reduction Fig. 4(b), white arrow], strengthening the bond between the wood particles, and enhancing the physical and mechanical properties of the CBPs. Coarse particles exhibit better load-bearing capabilities than powdered particles (Kavitha *et al.*, 2015).

CBPs made from coarse particles [Fig. 4(c)] contained voids of various sizes (white circles), contributing to the high WA value of the CBPs. The CBPs composed of coarse particles exhibited high CS values. This can be

attributed to the ability of the fiber particles to effectively support the applied load stress, even in the presence of voids, indicating a direct interaction between the stress and the particles.

Fig. 4(d) shows a fine-particle FE-SEM image with a lower strength and a higher number of voids, resulting in rapid WA corresponding to the MC value. Many voids are assumed to originate from the PU adhesive, which produces a porous structure with insufficient particle reinforcement. The decrease in the CS value of the CBPs was explained by the applied load stress not being effectively restrained by the matrix and particle fibers. Consequently, stress is concentrated within the voids, leading to the quick cracking and crumbling of the chip blocks (Saidah *et al.*, 2018).

4. CONCLUSIONS

CBP were successfully produced using a facile cold press method from teak wood (*Tectona grandis*) biomass. The CBP sample prepared using 4–14 mesh particle size and 4.5% adhesive content showed the optimal strength values, including a CS of 14.67 MPa and SHS of 371.50 N. The CBPs sample showed excellent physical and mechanical properties compared to other commercial CBP products and satisfied the NPWCA standards in terms of density, MC, CS, and screw-holding strength. However, the DS and WA of CBPs need to be improved by utilizing a hot press during their manufacturing.

CONFLICT of INTEREST

No potential conflict of interest relevant to this article was reported.

ACKNOWLEDGMENT

This research was supported by the Joint Collaboration Research, Riset Rumah Program Organisasi Riset Hayati dan Lingkungan (Contract Number 1/III.5/ HK/2024) and Riset dan Inovasi untuk Indonesia Maju (Contract Number B-3838/II.7.5/FR.06.00/11/2023), National Research and Innovation Agency.

REFERENCES

- Aprillia, A., Dirhamsyah, M., Indrayani, Y. 2019. Physical-mechanical properties of particle board from veener waste based on pressing time and urea formaldehyde concentration. Jurnal Hutan Lestari 7(4): 1549-1561.
- Beane Freeman, L.E., Blair, A., Lubin, J.H., Stewart, P.A., Hayes, R.B., Hoover, R.N., Hauptmann, M. 2013. Mortality from solid tumors among workers in formaldehyde industries: An update of the NCI

- cohort. American Journal of Industrial Medicine 56(9): 1015-1026.
- Bilbao, A.M., Carrano, A.L., Hewitt, M., Thorn, B.K. 2011. On the environmental impacts of pallet management operations. Management Research Review 34(11): 1222-1236.
- Chattopadhyay, D.K., Webster, D.C. 2009. Thermal stability and flame retardancy of polyurethanes. Progress in Polymer Science 34: 1068-1133.
- Desiasni, R., Chandra, R., Widyawati, F. 2021. Effect of teak wood powder waste volume (*Tectona grandis*) on water absorption on particle composite with epoxy matrix. Jurnal Tambora 5: 74-78.
- Deviatkin, I., Khan, M., Ernst, E., Horttanainen, M. 2019. Wooden and plastic pallets: A review of life cycle assessment (LCA) studies. Sustainability 11 (20): 5750.
- Dorieh, A., Mahmoodi, N.O., Mamaghani, M., Pizzi, A., Mohammadi Zeydi, M. 2019. Effect of different acids during the synthesis of urea-formaldehyde adhesives and the mechanical properties of mediumdensity fiberboards bonded with them. Journal of Applied Polymer Science 136(14): 47256.
- Dukarska, D., Rogoziński, T., Antov, P., Kristak, L., Kmieciak, J. 2022. Characterisation of wood particles used in the particleboard production as a function of their moisture content. Materials 15(1): 48.
- Eghtedarnejad, N., Kazemi-Najafi, S., Shalbafan, A. 2021. The effect of chipping method on the geometry of particles produced from date palm frond. BioResources 16(1): 1131-1143.
- Gao, X., Li, Q., Cheng, W., Han, G., Xuan, L. 2016. Optimization of high temperature and pressurized steam modified wood fibers for high-density polyethylene matrix composites using the orthogonal design method. Materials 9(10): 847.
- Gatut Prakosa, G., Ramadhan, R. 2021. The performance of a micro dryer machine powered by a combi-

- nation of solar and electricity in drying teak wood. Journal of Forestry Production Research 39: 129-137.
- Hamzeh, Y., Ashori, A., Mirzaei, B. 2011. Effects of waste paper sludge on the physico-mechanical properties of high density polyethylene/wood flour composites. Journal of Polymers and the Environment 19(1): 120-124.
- Handoko, F., Paula, C., Hidayat, S., Rastini, E.K., Wijayaningtyas, M., Vitasari, P. 2021. A greenbased manufacturing system to solve pallet shortage problems. Heliyon 7(4): e06823.
- Hasan, A., Yerizam, M., Kusuma, M.N. 2020. Bagasse (*Saccharum officinarum*) particle board with high density polyethylene adhesive. Kinetika 11(3): 8-13.
- Hermawan, D., Agustina, A., Suparno, O., Kartika, I.A. 2015. Physical and mechanical properties of particleboard from shell of jatropha fruit. Journal of Agricultural and Industrial Technology 25: 279-292.
- Iswanto, A.H., Azhar, I., Susilowati, A., Supriyanto, Ginting, A. 2016. Effect of wood shaving to improve the properties of particleboard made from sorghum bagasse. International Journal of Materials Science and Applications 5(2): 113-118.
- Iswanto, A.H., Hakim, A.R., Azhar, I., Wirjosentono, B., Prabuningrum, D.S. 2020. The physical, mechanical, and sound absorption properties of sandwich particleboard (SPb). Journal of the Korean Wood Science and Technology 48(1): 32-40.
- Jamaluddin, Indrayani, Y., Munawar, S.S. 2018. Quality of particleboard made from mixture of sorghum (Sorghum bicolor L.) and wood acacia (Acacia mangium W.) based on concentration of urea formaldehyde adhesive. Jurnal Hutan Lestari 6: 486-498.
- Jamaludin, M.A., Bahari, S.A., Zakaria, M.N., Saipolbahri, N.S. 2020. Influence of rice straw, bagasse, and their combination on the properties of binderless particleboard. Journal of the Korean Wood Science

- and Technology 48(1): 22-31.
- Jawaid, M., Abdul Khalil, H.P.S., Noorunnisa Khanam, P., Abu Bakar, A. 2011. Hybrid composites made from oil palm empty fruit bunches/jute fibres: Water absorption, thickness swelling and density behaviours. Journal of Polymers and the Environment 19: 106-109.
- Jaya, H., Omar, M.F., Akil, M., Ahmad, Z., Zulkepli, N.N. 2016. Effect of particle size on mechanical properties of sawdust-high density polyethylene composites under various strain rates. BioResources 11(3): 6489-6504.
- Kavitha, M.S., Hariharan, S., Atarajan, R. 2015. The physio-mechanical property of particle board from coconut coir reinforced with municipal solid waste. International Journal of ChemTech Research 8(2): 760-767.
- Khan, M.M.H., Deviatkin, I., Havukainen, J., Horttanainen, M. 2021. Environmental impacts of wooden, plastic, and wood-polymer composite pallet: A life cycle assessment approach. The International Journal of Life Cycle Assessment 26: 1607-1622.
- Kollert, W., Cherubini, L. 2012. Teak Resources and Market Assessment 2010. Food and Agriculture Organization, Rome, Italy.
- Kusumah, S.S., Ruslan, R., Daud, M., Wahyuni, I., Darmawan, T., Amin, Y., Massijaya, M.Y., Subiyanto, B. 2010. Development of composite board made from sago (*Metroxylon sago* Rottb.) plantation waste. Journal of Tropical Wood Science and Technology 8: 145-154.
- Lukmandaru, G. 2010. Chemical properties of teak wood on different growth-rates. Journal of Tropical Wood Science and Technology 8: 188-196.
- Maloney T.M. 1993. Modern Particleboard and Dry-Process Fiberboard Manufacturing. Forest Products Society, Madison, WI, USA.
- Masturi, Abdullah, M., Khairurrijal. 2011a. High compressive strength of home waste and polyvinyl

- acetate composites containing silica nanoparticle filler. Journal of Material Cycles and Waste Management 13: 225-231.
- Masturi, Aliah, H., Aji, M.P., Sagita, A.A., Bukit, M., Sustini, E., Khairurrijal, Abdullah, M. 2011b. Effect of silica nanoparticles on compressive strength of leaves-waste composite. AIP Conference Proceedings 1415: 90-93.
- Masturi, Jannah, W.N., Maulana, R.M., Darsono, T., Sunarno, Rustad, S. 2020. Mechanical and physical properties of teak leaves waste/polyurethane composites for particleboard application. Advanced Composites Letters 29: 1-8.
- Mawardi, I., Aprilia, S., Faisal, M., Ikramullah, Rizal, S. 2022. An investigation of thermal conductivity and sound absorption from binderless panels made of oil palm wood as bio-insulation materials. Results in Engineering 13: 100319.
- Mirindi, D., Onchiri, R.O., Thuo, J. 2021. Physicomechanical properties of particleboards produced from macadamia nutshell and gum arabic. Applied Sciences 11(23): 11138.
- Nemli, G., Aydın, I., Zekoviç, E. 2007. Evaluation of some of the properties of particleboard as function of manufacturing parameters. Materials & Design 28(4): 1169-1176.
- Nuryawan, A., Massijaya, M.Y., Hadi, Y.S. 2008. Physical and mechanical properties of oriented strands board (OSB) made of small diameter Akasia (*Acacia mangium* Willd.), Ekaliptus (*Eucalyptus* sp.) and Gmelina (*Gmelina arborea* Roxb.): Influence of wood species and adhesive bonded type. Jurnal Ilmu dan Teknologi Hasil Hutan 1: 60-66.
- Obasi, H.C., Iheaturu, N.C., Onuoha, F., Akanbi, M.N., Ezeh, V.O. 2014. Influence of alkali treatment and fibre content on the properties of oil palm press fibre reinforced epoxy biocomposites. American Journal of Engineering Research 03(02): 117-123.
- Obidzinski, K., Dermawan, A., Andrianto, A., Komarudin,

- H., Hernawan, D., Fripp, E., Cullinane, L. 2014. Timber Legality Verification System and the Voluntary Partnership Agreement in Indonesia: The Challenges of the Small-scale Forestry Sector. CIFOR, Bogor, Indonesia.
- Odeyemi, S.O., Abdulwahab, R., Adeniyi, A.G., Atoyebi, O.D. 2020. Physical and mechanical properties of cement-bonded particle board produced from African balsam tree (*Populous balsamifera*) and periwinkle shell residues. Results in Engineering 6: 100126.
- Prakoso, A., Pratiwi, H. 2018. Influence of gmelina wood on mechanical properties and morphology of epoxy composites. SENATIK 4: 1-5.
- Purwanto, D. 2009. The analysis of variety of wood waste material from wood industry in South borneo.

 Jurnal Riset Industri Hasil Hutan 1: 14-20.
- Rachmawati, O., Sugita, P., Santoso, A. 2018. Synthesis of tannin resorcinol formaldehyde adhesive from mangium bark extract for improving quality of oil palm trunks. Jurnal Penelitian Hasil Hutan 36(1): 33-46.
- Raharjo, B. 2020. Utilization of palm oil empty fruit bunches as an alternative substitute for particle board. Indonesian Journal of Laboratory 2: 1-9.
- Rigg-Aguilar, P., Moya, R., Vega-Baudrit, J., Navarro-Mor, A., Gaitan-Alvarez, J. 2019. European pallets fabricated with composite wood blocks from tropical species reinforced with nanocrystalline cellulose: Effects on the properties of blocks and static flexure of the pallet. BioResources 14(2): 3651-3667.
- Saidah, A., Susilowati, S.E., Nofendri, Y. 2018. Effect of fiber volume fraction on mechanical strength of epoxy rice straw fiber composite and yukalac rice straw fiber resin 157. Jurnal Konversi Energi dan Manufaktur 5: 96-101.
- Salthammer, T., Mentese, S., Marutzky, R. 2010. Formaldehyde in the indoor environment. Chemical Reviews 110(4): 2536-2572.
- Sijabat, L.D., Rohanah, A., Rindang, A., Hartono, R.

- 2017. Pembuatan papan partikel berbahan dasar sabut kelapa (*Cocos nucifera* L.) (manufacture of particle board made from coconut fiber). Keteknikan Pertan. Jurnal Rekayasa Pangan dan Pertanian 5(3): 632-638.
- Song, D., Kim, K. 2022. Influence of manufacturing environment on delamination of mixed cross laminated timber using polyurethane adhesive. Journal of the Korean Wood Science and Technology 50(3): 167-178.
- Suhasman, Massijaya, M.Y., Hadi, Y.S. 2006. The quality of composite board made from sengon wood wastes and recycled carton. Journal of Perrennial 2(1): 6-11.
- Sulastiningsih, I.M., Indrawan, D.A., Balfas, J., Santoso, A., Iskandar, M.I. 2017. Physical and mechanical properties of oriented strand board made of tali bamboo (*Gigantochloa apus* (J.A. & J.H. Schultes) Kurz. Jurnal Penelitian Hasil Hutan 35(3): 197-209.
- Sumardi, I., Alamsyah, E.M., Suhaya, Y., Dungani, R., Sulastiningsih, I.M., Pramestie, S.R. 2022. Development of bamboo zephyr composite and the physical and mechanical properties. Journal of the Korean Wood Science and Technology 50(2): 134-147.
- Suroto. 2010. The impact of particle size and glue concentration on the physical and mechanical characteristics of rattan waste particle board. Journal of Forestry Production Industrial Research 2: 18-30.
- Syahfitri, A., Hermawan, D., Kusumah, S.S., Ismadi, Lubis, M.A.R., Widyaningrum, B.A., Ismayati, M., Amanda, P., Ningrum, R.S., Sutiawan, J. 2022. Conversion of agro-industrial wastes of sorghum bagasse and molasses into lightweight roof tile composite. Biomass Conversion and Biorefinery 14: 1001-1015.
- Taib, M.N.A.M., Julkapli, N.M. 2018. Dimensional Stability of Natural Fiber-Based and Hybrid Composites. In: Mechanical and Physical Testing of

- Biocomposites, Fibre-Reinforced Composites and Hybrid Composites, Ed. by Jawaid, M., Tahriq, M., and Saba, N. Woodhead, Sawston, UK.
- Trisatya, D.R., Santoso, A., Abdurrachman, A., Prastiwi, D.A. 2023. Performance of six-layered cross laminated timber of fast-growing species glued with tannin resorcinol formaldehyde. Journal of the Korean Wood Science and Technology 51(2): 81-97.
- Triwulandari, E., Ghozali, M. 2013. Manufacture of polyurethane modified epoxy from acrylic polyols with variations in temperature and polyurethane composition. Indonesian Journal of Materials Science 14: 120-124.
- Velmurugan, R., Manikandan, V. 2005. Mechanical properties of glass/palmyra fiber waste sandwich composites. Indian Journal of Engineering and Materials Sciences 12(6): 563-570.
- Waseem, A., Nawaz, A., Munir, N., Islam, B., Noor, S. 2013. Comparative analysis of different materials for pallet design using ANSYS. International Journal of Mechanical & Mechatronics Engineering 13(02): 26-32.
- Widyorini, R., Umemura, K., Soraya, D.K., Dewi, G.K., Nugroho, W.D. 2019. Effect of citric acid content and extractives treatment on the manufacturing process and properties of citric acid-bonded Salacca frond particleboard. BioResources 14(2): 4171-4180.
- Xu, S.H., Gu, J., Luo, Y.F., Jia, D.M. 2012. Effects of partial replacement of silica with surface modified nanocrystalline cellulose on properties of natural rubber nanocomposites. eXPRESS Polymer Letters 6(1): 14-25.
- Zafar, M.T., Maiti, S.N., Ghosh, A.K. 2016. Effect of surface treatments of jute fibers on the microstructural and mechanical responses of poly(lactic acid)/ jute fiber biocomposites. RSC Advances 6(77): 73373-73382.
- Zaia, U.J., Cortez-Barbosa, J., Morales, E.A.M., Lahr, F.A.R., do Nascimento, M.F., De Araujo, V.A.

2015. Production of particleboards with bamboo (*Dendrocalamus giganteus*) reinforcement. BioResources 10(1): 1424-1433.

Zhang, H., Liu, P., Musa, S.M., Mai, C., Zhang, K.

2019. Dialdehyde cellulose as a bio-based robust adhesive for wood bonding. ACS Sustainable Chemistry & Engineering 7(12): 10452-10459.